# Notes for Making Families

Level: Kindergarten-2

### **Recommended # of Players:** 4

**Materials:** *Making Families* cards or other cards consisting of sets of 4 matching cards

Math Skills: Deductive reasoning

#### Mathematical benefits:

*Making Families* gives children the opportunity to make deductions about who has which cards. For example, if Child A has a shark, asks Child B for a shark and does not get one, and asks Child C on a subsequent turn for a shark and does get one, Child A can deduce that Child D has the other 2 sharks.

The recommended number of players is 4 so that the cards can be divided up equally with no leftovers. Typically, young children can hold 5-6 cards without too much difficulty. The teacher will need to make sure that the deck is complete and has the correct number of cards before allowing the students to play.



# **Making Families**

4 players

Materials: Making Families cards or other cards with sets of 4 matching cards

Objectives: To make the most families of 4 cards

## To Play:

- 1. Players decide who will be the dealer. The dealer shuffles the cards and deals all of them so that all of the players have the same number of cards.
- 2. Players decide who will go first.
- 3. The first player asks another player for a specific card (for example, "Sherri, do you have a 2?").
- 4. If the player has the card that was asked for, he or she gives it to the player who asked. If the player has more than one of the cards, the player gives all of the cards asked for. The player who asked for the card then gets another turn.




- 5. If the player who was asked does not have the card, it then becomes that player's turn. (Players DO NOT take turns; turns go to the last person asked.)
- 6. When players collect 4 matching cards, they place the cards in front of them for everyone to see.
- 7. The game ends when all of the families have been made.
- 8. The person with the most families is the winner.



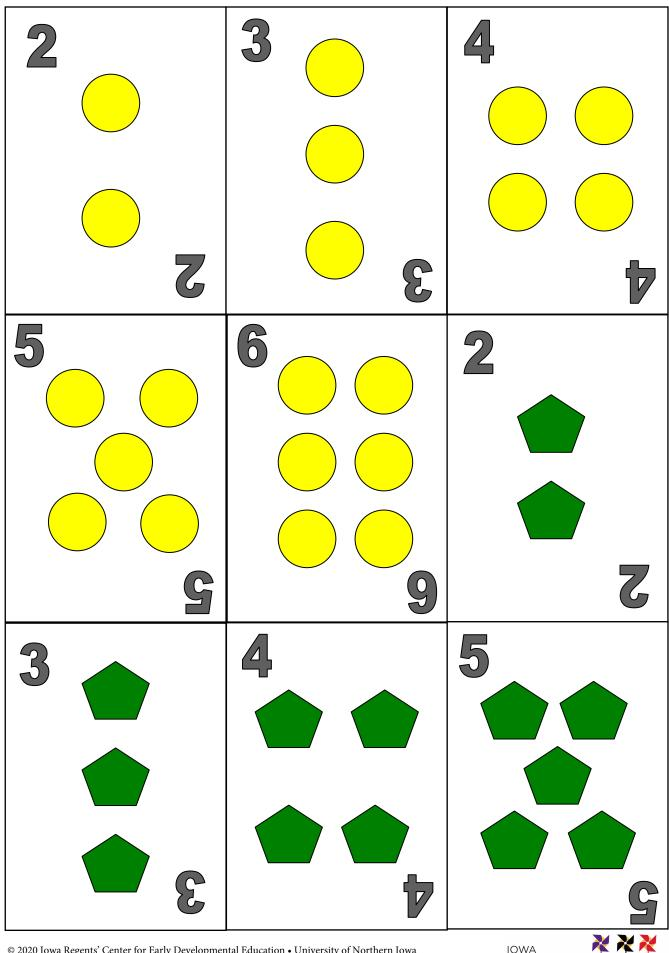
Making Families Making Families

© 2020 Iowa Regents' Center for Early Developmental Education • University of Northern Iowa 117 Schindler Education Center • Cedar Falls, IA 50614-0616 • 319-273-2101 • regents.center@uni.edu regentsctr.uni.edu • Permission is granted to photocopy for family or classroom use.






© 2020 Iowa Regents' Center for Early Developmental Education • University of Northern Iowa 117 Schindler Education Center • Cedar Falls, IA 50614-0616 • 319-273-2101 • regents.center@uni.edu regentsctr.uni.edu • Permission is granted to photocopy for family or classroom use. IOWA REGENTS' CENTER FOR EARLY DEVELOPMENTAL EDUCATION



© 2020 Iowa Regents' Center for Early Developmental Education • University of Northern Iowa 117 Schindler Education Center • Cedar Falls, IA 50614-0616 • 319-273-2101 • regents.center@uni.edu regentsctr.uni.edu • Permission is granted to photocopy for family or classroom use.

IOWA REGENTS' CENTER FOR TO TO EARLY DEVELOPMENTAL EDUCATION



© 2020 Iowa Regents' Center for Early Developmental Education • University of Northern Iowa 117 Schindler Education Center • Cedar Falls, IA 50614-0616 • 319-273-2101 • regents.center@uni.edu regentsctr.uni.edu • Permission is granted to photocopy for family or classroom use.

